Latest government spending plans

# Main Estimates 2021-22 (and beyond)

Impartial briefing from House of Commons specialists



## **SCRUTINY UNIT**

Strengthening scrutiny through specialist support

# What can you learn from this document?



#### **Overview:**

- ✓ How government sets out its spending plans and Parliament's role in considering those plans
- ✓ The timetable for further updates to spending plans
- How the government classifies different kinds of spending
- ✓ How government spending plans for 2021-22 differ from last year, and how Covid-19 spending has affected this.

### For each department:

- ✓ Spending trends
- ✓ Changes in spending compared to last year including the effects of Covid-19 spending
- ✓ Where the money goes within the department
- ✓ What we know about future spending

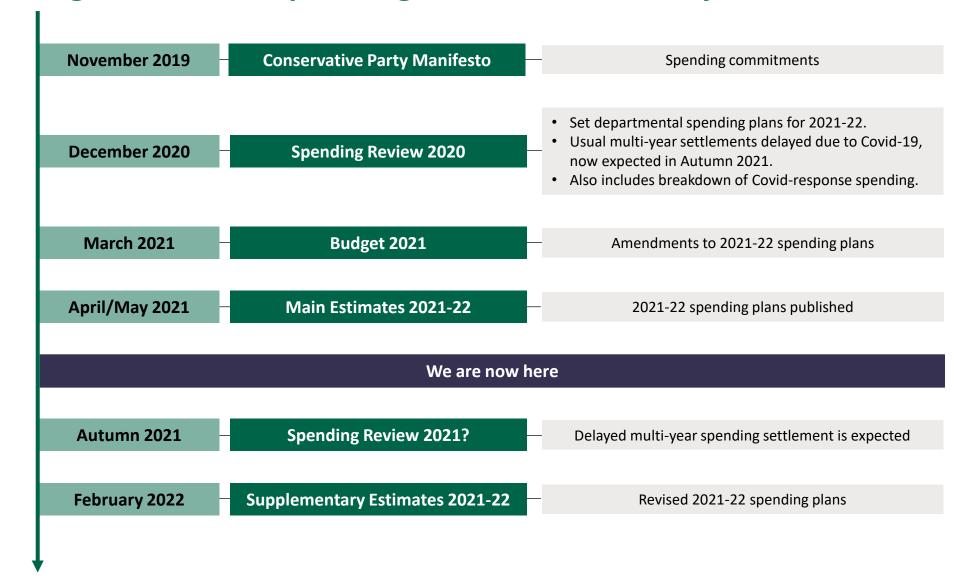
# How government seeks funding

- Main Estimates (published in May) are the government's initial spending plans at the start of the financial year. Each department has a separate Main Estimate.
- This year the Main Estimates include significant additional spending for Covid-19, on top of the "core" spending of the department, but the levels of Covid-19 spending are currently lower than final budgets for last year,
- This is unlikely to be all the spending required; similarly to last year, additional money may be spent during the year, using advances from the **Treasury's Contingency Fund**, and then formally requested and repaid in the **Supplementary Estimates**, due to be published in February 2022.

# Parliament's role

- Parliament debates selected Estimates on "Estimates days".
- > Parliament must authorise spending plans before they can come into effect
- Urgent spending may be funded by advances (a "Vote on Account", and from the Contingencies Fund)

# Budget timeline: spending in 2021-22 and beyond





### The different spending limits and what they include

Most government spending is contained in Estimates and is known as **departmental spending**. It is divided in to:

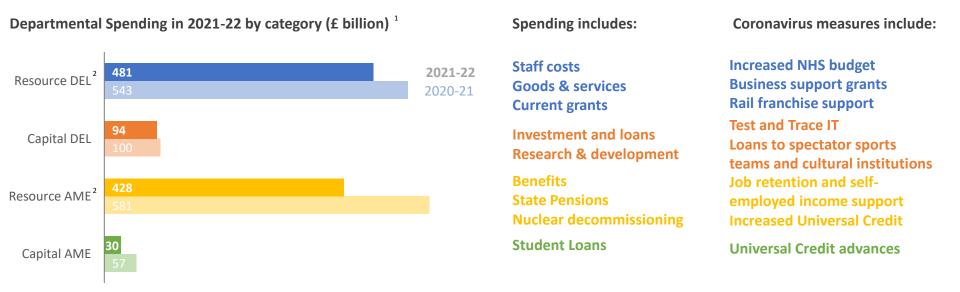
- Departmental Expenditure Limits (DELs): spending planned through spending reviews
- Annually Managed Expenditure (AME): spending which is demand-led and reforecast annually

Both types are further subdivided into:

- Day-to-day spending (known as Resource)
- **Investment** spending (known as Capital)

Some further spending is not included in Estimates. This is known as non-departmental spending.

### Departmental Spending included in Main Estimates 2021-22: £1,033 billion This is a reduction of £248 billion (-19%) since last year



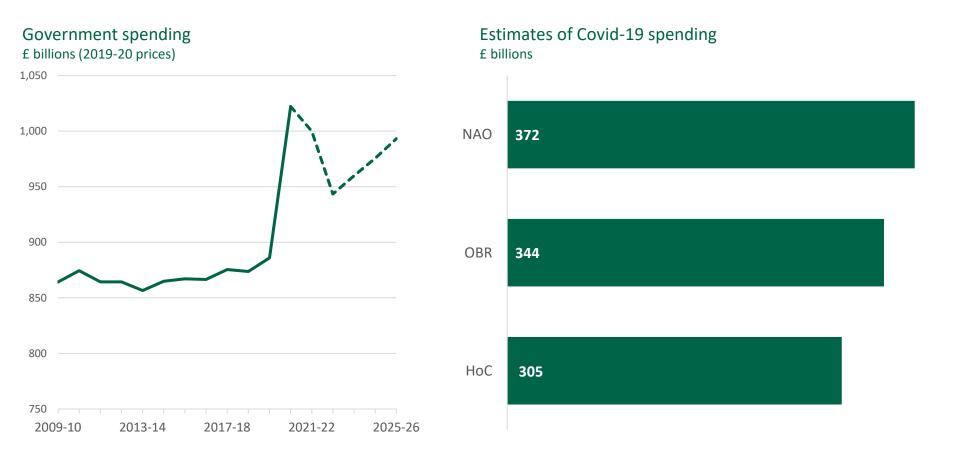
<sup>&</sup>lt;sup>2</sup> Resource spending includes depreciation



<sup>1 2021-22</sup> departmental spending as published in Main Estimates 2021-22. AME spending supplied by HM Treasury; excludes non-departmental spending such as debt interest and local authority self-financed

# Official forecasts show a spike in government spending due to Covid-19

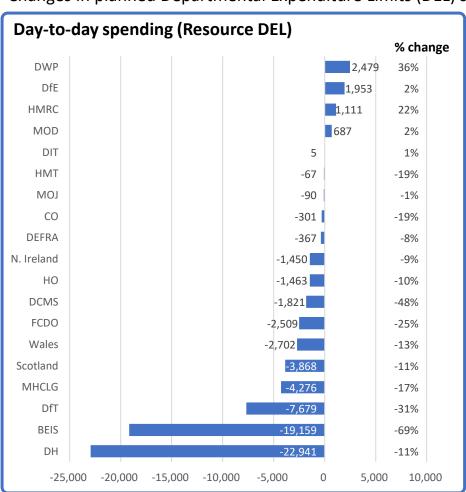
- Total Managed Expenditure (i.e. all government spending) is forecast by the Office for Budget Responsibility to spike in 2020-21, and fall in real terms both this year and next year, as the costs of fighting Covid-19 recede
- However, the cost of Covid-19 measures is uncertain, and even for this year is not fully captured in the Main Estimates

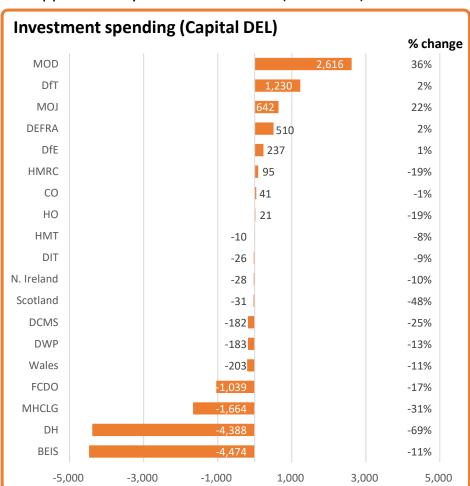


# 2021-22 planned spending has decreased significantly since last year

Major Covid-related spending has not (yet) been recognised in many department's budgets for this year

Changes in planned Departmental Expenditure Limits (DEL) since Supplementary Estimate 2020-21 (£ millions)





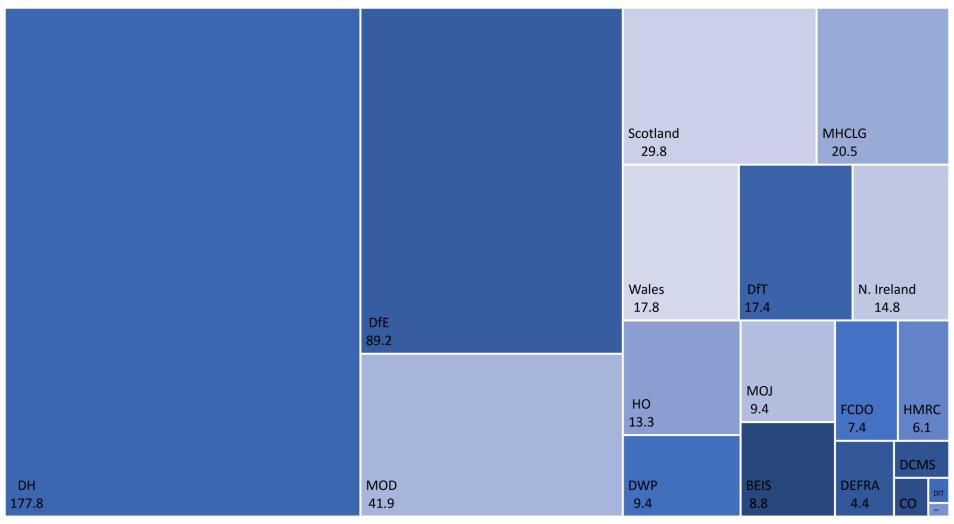
Notes: Selected department and devolved authority grants – does not include Barnett consequentials



# Health, Education and Defence make up two-thirds of day-to-day spending

Total Resource DEL: £481 billion (11% reduction from last year)

Figures in £ billion



Area indicates spending by departmental group and devolved authorities as proportion of voted and non-voted Day-to-day spending following Main Estimate 2021-22



#### **Overview**

# Transport and Research (BEIS) make up more than one-third of day-to-day spending

Total Capital DEL: £94 billion (6% reduction from last year) Figures in £ billion Figures in £ billion DH Scotland 8.5 5.7 DfT 19.5 MOD N. Ireland **FCDO** 14.3 1.9 1.9 DfE MOJ **DCMS** НО 5.6 1.7 1.0 0.9 CO DWP **BEIS** MHCLG Wales **DEFRA** 0.5 0.4 **HMRC** 

Area indicates spending by departmental group and devolved authorities as proportion of voted and non-voted Day-to-day spending following Main Estimate 2021-22

2.6

8.8



16.7

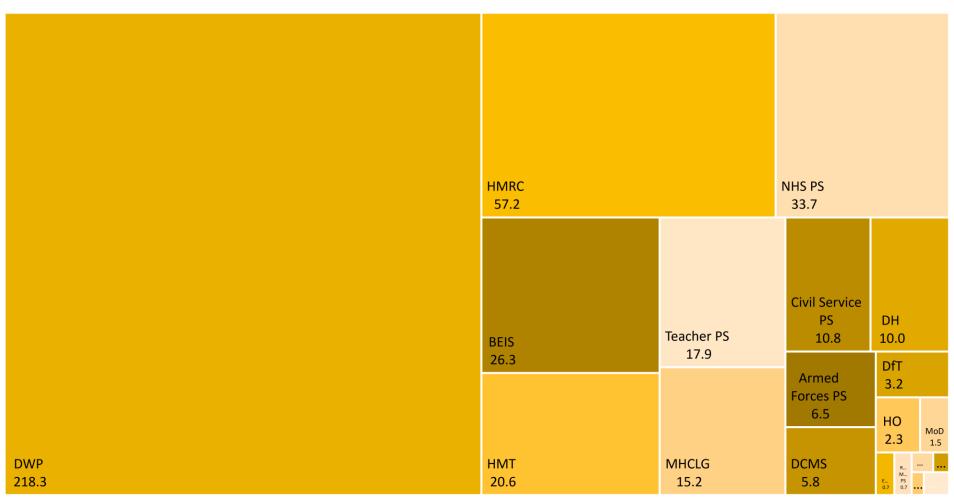
0.7

1.5

# Pension and benefits (DWP) make up half of Annually Managed Expenditure (AME)

Total Resource AME: £428 billion (26% reduction from last year)

Figures in £ billion



Area indicates spending by departmental group and devolved authorities as proportion of voted and non-voted Investment spending following Main Estimate 2021-22 'PS' represent government pensions schemes, showing the annual increase in pension liability less employer and employee contributions; these are included in AME as the drivers of the change in liability (e.g. demographics, salaries) are not within the control of scheme administrators

